


NR CONNECTOR





2.5mm

Disconnectable Insulation displacement connectors



The NR connector is our first insulation displacement connector designed for printed circuit boards and has a justified reputation for reliability. The receptacle accepts both discrete wires and ribbon cables.



Twin U-slot insulation displacement section

The insulation displacement section connected to each wire consists of two tin-plated slots (twin U-slot), which ensures reliable connection.

Strain relief

The housing has a strain relief feature that supports and protects the insulation displacement connection from vibration, shock and bending.

Interchangeability

The header is interchangeable with the XH connectors (crimp style), the NRD connectors (IDC style), and the JQ connectors (board-to-board style).

Specifications —

- Current rating: 2A AC, DC (AWG #24)
- Voltage rating: 250V AC, DC
- Temperature range: -25°C to +85°C

(including temperature rise in applying

electrical current)

Contact resistance: Initial value/10m Ω max.

After environmental testing/20m Ω max.

- Insulation resistance: 1,000M Ω min.
- Withstanding voltage: 1,500V AC/minute
- Applicable wire: UL1007 (Contact JST for details regarding other UL wires.)

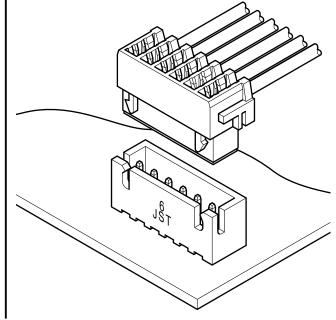
AWG #28, #26, #24

Conductor/7 strands, tin-coated Insulation O.D./1.1 to 1.5mm

- Applicable PC board thickness: 1.6mm
- * Compliant with RoHS.
- * In using the products,refer to "Handling Precaution for Terminal and Connector" described on our website (Technical documents of Product information page).
- * Contact JST for details.

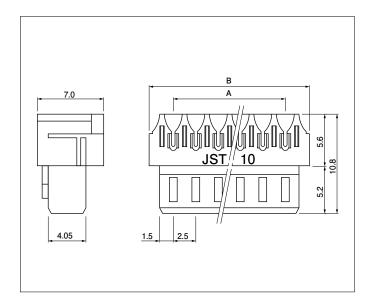
Standards ———

:Recognized E60389 :Certified LR20812



NR CONNECTOR

Socket -



No. of circuits	Model No.			Dimensions (mm)		
	AWG #28 (green)	AWG #26 (natural/white)	AWG #24 (black)	A	В	Q'ty / box
2	02NR-E8M	02NR-E6S	02NR-E4K	2.5	7.5	1,000
3	03NR-E8M	03NR-E6S	03NR-E4K	5.0	10.0	1,000
4	04NR-E8M	04NR-E6S	04NR-E4K	7.5	12.5	1,000
5	05NR-E8M	05NR-E6S	05NR-E4K	10.0	15.0	500
6	06NR-E8M	06NR-E6S	06NR-E4K	12.5	17.5	500
7	07NR-E8M	07NR-E6S	07NR-E4K	15.0	20.0	500
8	08NR-E8M	08NR-E6S	08NR-E4K	17.5	22.5	500
9	09NR-E8M	09NR-E6S	09NR-E4K	20.0	25.0	250
10	10NR-E8M	10NR-E6S	10NR-E4K	22.5	27.5	250
12	12NR-E8M	12NR-E6S	12NR-E4K	27.5	32.5	200
13	13NR-E8M	13NR-E6S	13NR-E4K	30.0	35.0	200
14		14NR-E6S	<u> </u>	32.5	37.5	200

Material and Finish

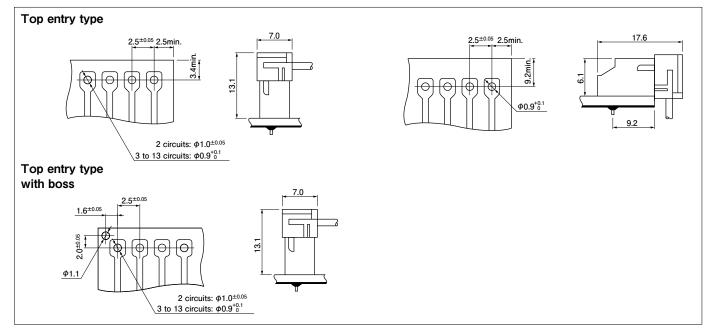
Contact: Phosphor bronze, nickel-undercoated, tin-plated Housing: PA 66, UL94V-0

RoHS 2compliance This product displays (LF) on a label. Note: 14NR-E6S is not $T\ddot{U}V$ approved.

Header-

The headers are interchangeable with the XH crimp style connectors, the NRD insulation displacement connectors, and the JQ board-to-board connectors.

PC board layout (viewed from soldering side) and Assembly layout-



Note:

- 1. Tolerances are non-cumulative: \pm 0.05mm for all centers.
- 2. Hole dimensions differ according to the type of PC board and piercing method. If PC boards made of hard material are used, the hole dimensions should be larger. The dimensions above should serve as a guideline. Contact JST for details.

NR CONNECTOR

Model number allocation -

Socket

