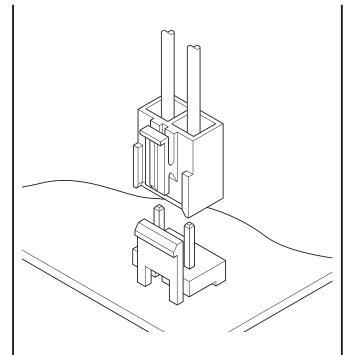


# NV CONNECTOR

5.0 mm pitch/Wire-to Board connectors/Crimp style and Mating style



- Side stackable
- Box contact
- Compact connector with a large capacity
- Structure to prevent incorrect insertion

## Specifications

- Current rating: 10 A AC/DC (AWG #16)
- Voltage rating: 250 V AC/DC
- Temperature range: -25°C to +85°C

(including temperature rise in applying electrical current)

· Contact resistance:

Initial value/  $10 \text{ m}\Omega$  max.

After environmental tests/ 20 m $\Omega$  max.

- Insulation resistance: 1.000 M $\Omega$  min.
- Withstanding voltage:

There shall be no breakdown or flashover while applying 1,500 VAC for one minute.

· Applicable wire range:

Conductor size/ AWG #22 to AWG #16 Insulation O.D. /  $\phi$  1.7 mm to  $\phi$  3.0 mm

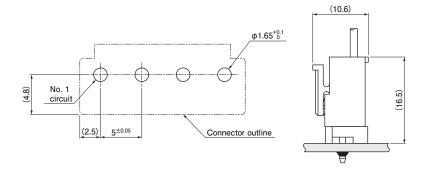
- Applicable PC board thickness: 1.6 mm
- \* Please refer to the "Handling Precautions for Terminals and Connectors" on our website (listed in the "Technical Documents" column on the Product Information page) before use.
- \* RoHS2 compliance
- \* Dimensional unit: mm
- \* Contact JST for details.

#### Standards

For information on overseas standard registrations, please refer to the "List of Registered Overseas Standards" on our website (listed in the "Technical Documents" column on the Product Information page).

\* Specifications registered to overseas standards may differ from the general specifications listed above.

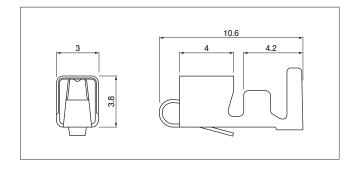
#### PC board layout and Assembly layout



Note: 1. The figure of PC board layout is the figure viewed from the connector mounting side.

- 2. Tolerance for the PCB hole pitch shall be  $\pm~0.05$  and shall not accumulate.
- Hole dimensions differ according to the type of PC board and piercing method.The above dimensions are reference values. Please contact JST for details.

## Contact



Model No.	Applicable wire range		
	Conductor size AWG (mm²)	Insulation O.D. (mm)	reel
SVH-21T-P1.1	#22 to #18 (0.33 to 0.83)	1.7 to 3.0	4,500
SVH-41T-P1.1	#20 to #16 (0.5 to 1.25)	1.7 to 3.0	3,500

#### Material and Surface finish, etc.

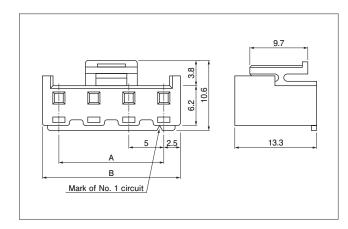
Phosphor bronze, tin-plated

#### Crimping machine

Contact	Crimping machine	Applicator	Crimp applicator with dies	
SVH-21T-P1.1	AD KON	MKS-L	APLMK SVH21-11	
SVH-41T-P1.1	AP-K2N	WINS-L	APLMK SVH41-11	

Note: Contact JST for fully automatic crimping applicator.

### Housing



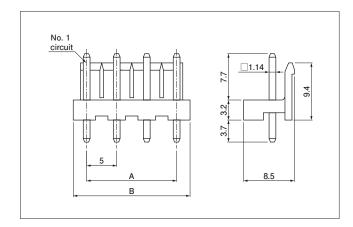
No. of circuits	Model No.	Dimensions (mm)		O'hr/haa
		Α	В	Q'ty/bag
2	NVR-02	5.0	10.0	1,000
3	NVR-03	10.0	15.0	500
4	NVR-04	15.0	20.0	1,000

#### Material and Surface finish, etc.

PA 6, natural (white)

Note: For flame retardant grade of resin material used, please refer to the "List of Registered Overseas Standards" on our website (listed in the "Technical Documents" column on the Product Information page).

#### Header



No. of circuits	Model No.	Dimensions (mm)		O'tu/bay
		Α	В	Q'ty/box
2	B02P-NV	5.0	10.0	1,000
3	B03P-NV	10.0	15.0	700
4	B04P-NV	15.0	20.0	500

#### Material and Surface finish, etc.

Post: Brass, copper-undercoated, tin-plated Wafer: B02P-NV/PA 66, natural (white) B03P-NV )

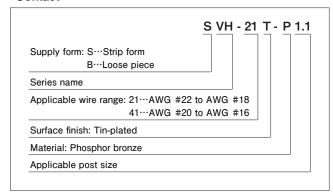
PBT (Glass-filled), natural (white)

Note: 1. This product displays (LF)(SN) on a label.


2. For flame retardant grade of resin material used, please refer to the "List of Registered Overseas Standards" on our website (listed in the "Technical Documents" column on the Product Information page).

## Model number allocation

#### Contact



#### Housing



#### Header

